Specifications

Mono

Outdoor unit model MHC-			V4W/ D2N8-B	V6W/ D2N8-B	V8W/ D2N8-B	V10W/ D2N8-B	V12W/ D2N8-B	V14W/ D2N8-B	V16W/ D2N8-B	V12W/ D2RN8-B	V14W/ D2RN8-B	V16W/ D2RN8-B	
Power supply	220-240/1/50 380-415/3/								3/50				
Heating ¹	Capacity	kW	4.20	6.35	8.40	10.0	12.1	14.5	15.9	12.1	14.5	15.9	
	Rated input	kW	0.82	1.28	1.63	2.02	2.44	3.15	3.53	2.44	3.15	3.53	
	COP		5.10	4.95	5.15	4.95	4.95	4.60	4.50	4.95	4.60	4.50	
Heating ²	Capacity	kW	4.30	6.30	8.10	10.0	12.3	14.1	16.0	12.3	14.1	16.0	
	Rated input	kW	1.13	1.70	2.10	2.67	3.32	3.92	4.57	3.32	3.92	4.57	
	COP		3.80	3.70	3.85	3.75	3.70	3.60	3.50	3.70	3.60	3.50	
Heating ³	Capacity	kW	4.40	6.00	7.50	9.50	11.9	13.8	16.0	11.9	13.8	16.0	
	Rated input	kW	1.49	2.03	2.36	3.06	3.90	4.68	5.61	3.90	4.68	5.61	
	COP		2.95	2.95	3.18	3.10	3.05	2.95	2.85	3.05	2.95	2.85	
Cooling ⁴	Capacity	kW	4.50	6.50	8.30	9.90	12.00	13.50	14.90	12.00	13.50	14.90	
	Rated input	kW	0.82	1.35	1.64	2.18	3.04	3.75	4.38	3.04	3.75	4.38	
	EER		5.50	4.80	5.05	4.55	3.95	3.60	3.40	3.95	3.60	3.40	
Cooling ⁵	Capacity	kW	4.70	7.00	7.45	8.20	11.5	12.4	14.0	11.5	12.4	14.0	
	Rated input	kW	1.36	2.33	2.22	2.52	4.18	4.96	5.60	4.18	4.96	5.60	
	EER		3.45	3.00	3.35	3.25	2.75	2.50	2.50	2.75	2.50	2.50	
Seasonal space	Water outlet at 35°C class		A+++										
heating energy efficiency class ⁶	Water outlet at 55℃	A++											
- 4:	Type(GWP)	R32(675)											
Refrigerant	Charged volume kg		1.40 1.40 1.75										
Sound power Level ⁷		dB	55	58	59	60	65	65	68	65	65	68	
Unit dimension (W×H×D) mm		mm	1295×792×429 1385×945×526										
Packing dimension (W×H×D) mm			1375x965x475 1465x1120x560										
Net/Gross weight kg		kg	98/121 121/148 144/170 160/188										
Outdoor air temperature range	Cooling	°C	-5~43										
	Heating	°C	-25~35										
	DHW	°C	-25~43										
Water side heat exc	hanger		Plate type										
Water pump Max. pump head m		9											
Water side connection mm		R1" R5/4"											
Backup E-heater ⁸	Standard mounted	kW	/										
	Optional	kW	3	3	3/9	3/9	3/9	3/9	3/9	3/9	3/9	3/9	
	Capacity steps		1	1	1/3	1/3	1/3	1/3	1/3	1/3	1/3	1/3	
	Dower supply 3kW	1//Db/Ll=	220-240/1/50										
	Power supply 9kW	V/Ph/Hz	380-415/3/50										
Water outlet temperature range	Cooling	°C				5~25							
	Heating	°C	25~65										
	DHW (tank)	°C	30~60										

- 1. Evaporator air in 7°C, 85% R.H., Condenser water in/out 30/35°C
- 2. Evaporator air in 7°C, 85% R.H., Condenser water in/out 40/45°C
- 3. Evaporator air in 7°C, 85% R.H., Condenser water in/out 47/55°C
- 4. Condenser air in 35°C. Evaporator water in/out 23/18°C
- 5. Condenser air in 35°C. Evaporator water in/out 12/7°C
- 6. Seasonal space heating energy efficiency class testes in average climate general conditions.
- 7. Testing standard: EN12102-1.
- 8. Backup electric heater is built into all models. For three phase type backup electric heater, 3/6kW can be achieved by changing DIP switch when heat pump is equipped with 9kW. 9. Relevant EU standards and legislation: EN14511; EN14825; EN50564; EN12102; (EU) No 811/2013; (EU) No 813/2013; OJ 2014/C 207/02:2014.

Split

Outdoor unit mode	el name MHA-			V4W/D2N8-B	V6W/D2N8-B	V8W/D2N8-B	V10W/D2N8-B	V12W/D2N8-B	V14W/D2N8-B	V16W/D2N8-B	V12W/D2RN8-B	V14W/D2RN8-B	V16W/D2RN
Indoor unit model n	oor unit model name		HB-A60/CGN8-B		HB-A100/CGN8-B		HB-A16			60/CGN8-B			
	Capacity		kW	4.25	6.20	8.30	10.0	12.1	14.5	16.0	12.1	14.5	16.0
Heating ¹	Rated input		kW	0.82	1.24	1.60	2.00	2.44	3.09	3.56	2.44	3.09	3.56
	COP			5.20	5.00	5.20	5.00	4.95	4.70	4.50	4.95	4.70	4.50
	Capacity		W	4.35	6.35	8.20	10.0	12.3	14.2	16.0	12.3	14.2	16.0
-	Rated input		W	1.14	1.69	2.08	2.63	3.24	3.89	4.44	3.24	3.89	4.44
	COP			3.80	3.75	3.95	3.80	3.80	3.65	3.60	3.80	3.65	3.60
	Capacity		W	4.40	6.00	7.50	9.50	12.0	13.8	16.0	12.0	13.8	16.0
Heating ³	Rated input		W	1.49	2.00	2.36	3.06	3.87	4.60	5.52	3.87	4.60	5.52
	COP			2.95	3.00	3.18	3.10	3.10	3.00	2.90	3.10	3.00	2.90
	Capacity		W	4.50	6.55	8.40	10.00	12.00	13.50	14.90	12.00	13.50	14.90
Cooling ⁴	Rated input		W	0.81	1.34	1.66	2.08	3.00	3.75	4.38	3.00	3.75	4.38
	EER			5.55	4.90	5.05	4.80	4.00	3.60	3.40	4.00	3.60	3.40
	Capacity		W	4.70	7.00	7.40	8.20	11.6	12.7	14.0	11.6	12.7	14.0
Cooling ⁵	Rated input		W	1.36	2.33	2.19	2.48	4.22	4.98	5.71	4.22	4.98	5.71
	EER			3.45	3.00	3.38	3.30	2.75	2.55	2.45	2.75	2.55	2.45
Seasonal space heating energy	Water outlet at 35	5°C	class						+++				
neating energy efficiency class ⁶	Water outlet at 55	5°C	class						++				
OUTDOOR UNIT													
Power supply V/Ph/Hz		V/Ph/Hz	220-240/1/50 380-415/3/50)	
Refrigerant	Type(GWP)							R32	2(675)				
gerane	Charged volume		kg	1	.50	1	.65				1.84		
Sound power Level	8		dB(A)	56	58	59	60	64	65	68	64	65	68
Unit dimension (W>			mm		×712×426				1	118×865×523			
	acking dimension (W×H×D)		mm		×800×485			1180×890×560					
Net/Gross weight	le "		kg	58	8/64	7	7/88		96/110			112/125	
Outdoor air	Cooling		°C						~43				
temperature range	Heating DHW		°C						i~43				
INDOOR UNIT	DITVV							-23	1~43				
Unit dimension (W>	(H×D)		mm					420×7	90×270				
		mm	525×1050×360										
Net/Gross weight		kg	37/43 39/45										
Water pump			m	9									
	Standard mounte	ed	kW						/				
	Optional		kW					3	/9				
Backup E-heater ⁹	Capacity steps		1/3										
	Power supply	3kW	V/Ph/Hz	220-240/1/50									
		9kW							15/3/50				
Water outlet	Cooling		°C						~25				
temperature range	Heating		°C	25~65 30~60									
Sound power level ⁸	DHW (tank)		0C	20	20	42	40			42	42	42	42
Sound power level			dB(A)	38	38	42	42	43	43	43	43	43	43

- 1. Evaporator air in 7°C, 85% R.H., Condenser water in/out 30/35°C 2. Evaporator air in 7°C, 85% R.H., Condenser water in/out 40/45°C
- 3. Evaporator air in 7°C, 85% R.H., Condenser water in/out 47/55°C
- 4. Condenser air in 35°C. Evaporator water in/out 23/18°C 5. Condenser air in 35°C. Evaporator water in/out 12/7°C
- 6. Seasonal space heating energy eciency class testes in average climate general conditions.
 7. Relevant EU standards and legislation: EN14511; EN14825; EN50564; EN12102; (EU) No 811/2013; (EU) No 813/2013; OJ 2014/C 207/02:2014
- 8. Testing standard: EN12102-1
 9. For three phase type backup electric heater, 3/6kW can be achieved by changing DIP switch when hydronic box is equipped with 9kW.

Commercial Air Conditioner Division

Midea Group

Add.: Midea Headquarters Building, 6 Midea Avenue, Shunde, Foshan, Guangdong, China

Postal code: 528311

cac.midea.com www.midea-group.com



OHSAS

18001

Note: Product specifications change from time to time as product improvements and developments are released and may vary from those in this document.

GD MIDEA Heating & Ventilating Equipment Co. Ltd participates in the ECP programme for LCP-HP. Check ongoing validity of certificate:www.eurovent-certification.com





M-Thermal Mono/Split A Series















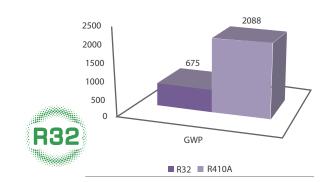






R32 environmental refrigerant

- Higher heat transfer coefficient and better performance
- Less charged volume is needed in the system
- Less costs and easier to get R32
- Lower GWP and carbon emission (GWP: Global Warming Potential)



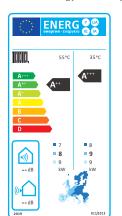
Inverter system design

All the units are equipped with DC compressor, DC fan motor, DC pump, which allows precise control of motor speed, ensuring that only the power necessary to perfectly match the real load is used and energy saving.



Powerful heating with high efficiency

- No capacity attenuation at -10°C ambient temperature
- Operation range down to -25°C
- ❖ Maximum LWT reach 65°C
- Single point maximum COP 5.20
- SCOP 5.21, Energy efficiency level: A+++







Structure innovation

- Single fan compact structure design for big capacity with
- ❖ 270mm thinnest size in industry for indoor unit, which is ideal transformation plan for gas burner and convenient for replacing

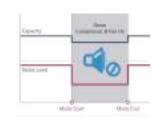




Single fan structure Greatly reduces noise!

Extremely silent

- Two level of silent mode provides more comfort
- ❖ Silent mode minimum sound power level 53dB





Multi-function wired controller and APP control

- Multiple languages meet customer needs
- Modbus protocol and network flexibility
- * Maximum 6 units controlled by one controller and automatic addressing; available on 31 May, 2020
- Holiday away & Holiday home makes life convenient
- ♣ Built-in wifi module supports APP control







- Through APP, user can
- Check the running state of heat pump, zone switch, operation mode and temperature.
- Set switch, operation mode and temperature of each zone
- * Know energy consumption and energy-saving suggestion





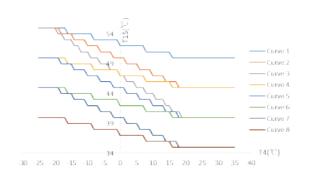
Smart Grid function

Heat pump adjusts the operation according to different electrical signals. 🖈 Realize setting transmission between wired controllers Power consumption of the system can be automatically adjusted according & Realize program upgrade with one key and save the time of to the peak and valley power to reduce the power consumption to the on-site installation greatest extent



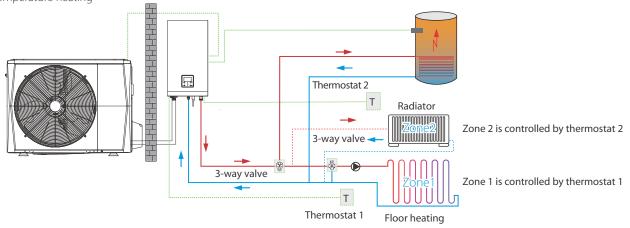
Climate curve function

Totally there are 32 climate correlation curves for choice and one custom curve is optional. Once the curve is selected, the unit set the outlet water temperature automatically according to the outdoor ambient temperature, which realizes intelligent control.



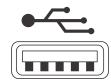
Zones control more flexibility

- ♣ More accurate low temperature area temperature control
- DC water pump accurate control of water flow and electromagnetic three-way valve cycle regulation to achieve stable low temperature heating



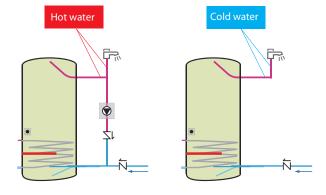
Hydronic adapter board is optional. With the help of hydronic box adapter board, maximum 8 thermostats for 8 rooms are available to control heat pump, which greatly improves the operation convenience.

USB function




DHW pump function

The DHW pump function is used to return water in the water pipe net to the hot water tank according to set timer. With the function, when hot water is needed, hot water will flow out from tap immediately without waiting time.



Disinfect function

The disinfect function is used to kill legionella by 60-70 °C water to ensure the health and safety.



Mode combination

There are 4 single operation mode (Cool, Heat, DHW, Auto) and 3 combined operation mode to meet different demands of using.



Auto & DHW mode

01-01-2018 🔒 23:59 🕒 🔓 13°						
€	ON	ř,				
∆13 °c	*	38 ℃				
1						

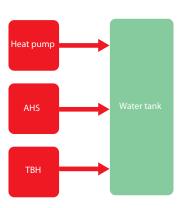


Heat & DHW mode

Cool & DHW mode

Fast DHW function

FAST DHW function is used to force the system to operate in DHW mode when hot water is needed urgently.




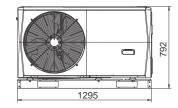
Additional control

- Remote control for ON/OFF, TBH, AHS
- * Balance tank temperature sensor (field supplied) ensures accurate water temperature control

Unit Dimensions (Unit: mm)

Mono 4~6kW




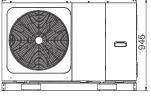


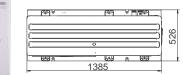




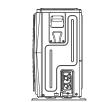
Mono 8~16kW

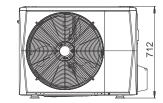


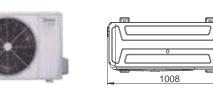




Split outdoor unit 4~6kW

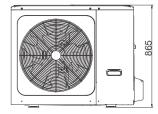




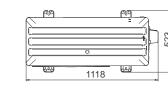


Split outdoor unit 8~16kW









Split indoor unit

